



Authored by:

Rohan Reddy Director of Research

Date: July 21, 2022 Topic: International









Related ETFs

Please click below for fund holdings and important performance information.

NORW – Global X MSCI Norway

GLOBAL X ETFs RESEARCH

Examining Norway's Crucial Place in European Energy Security

The discovery of the Ekofisk oil field on the Norwegian Continental Shelf (NCS) in 1969 and the subsequent start of production from the field in 1971 heralded the rise of Norway's Energy sector. Only a few years later, European energy security came to the forefront as a key concern as the 1973 Oil Crisis severely hampered European economies, and highlighted the need for secure energy sources.

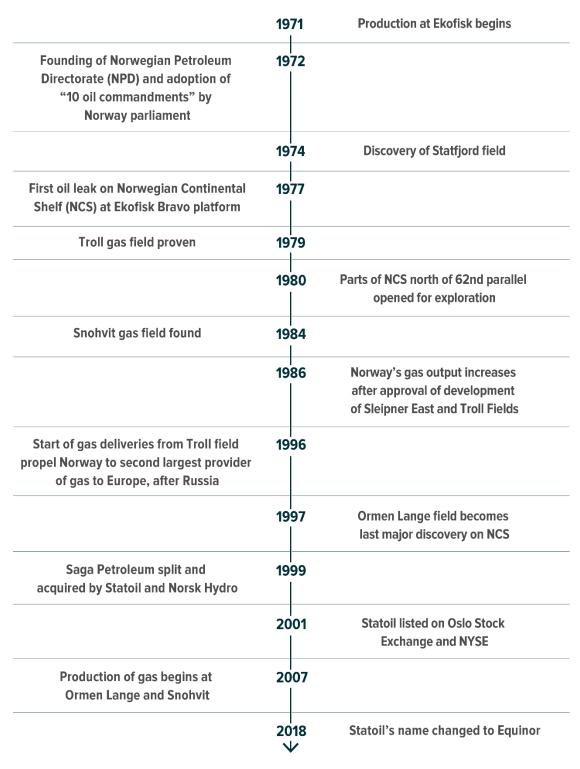
In 2022, Europe once again finds itself in the throes of an energy crisis, as it reassesses its reliance on Russia for oil and gas. Germany estimates the impact could be a potential decrease of \$240 billion in German economic output over the course of two years should Russian oil and gas be suddenly cut off.² Unlike the 1970s, today Norway is not only an established exporter of oil and gas but also a leader in the adoption of clean energy. As Brussels mulls over various responses to climate change amid war in Ukraine, Norway's role in fortifying European energy security should become even more important than it already is.

Oil and Gas Sector Transformed Norway's Economy

Norway's oil and gas sector is so significant to the country's economy, that to get a sense of the impact the sector has, analysts typically look at Norway's Mainland GDP as a barometer of economic growth, since this metric removes the oil and gas sector from the GDP calculation.³ Below we can see a timeline of how Norway's energy sector has grown in the past decades.







Sources: Global X ETFs with information derived from: Norskolje & Gass. (2022, October 19). Norway's petroleum history.

In the 1990's and 2000's, Norway consolidated its position as a major exporter of energy. Norway continued building out gas pipelines to Continental Europe and oil production peaked out at the turn of the century. By





around 2010, gas production from the NCS surpassed oil production, and Norway became the second largest supplier of gas to Europe after Russia.⁴

The Norwegian government's push to build the nation's energy sector helped create an ecosystem of domestic Energy companies. These efforts paid off, as 8.21% of the MSCI Norway Index today is in Energy as of Jul 5, 2022.⁵

The state-owned giant Statoil gave Norwegian construction and engineering firms like Aker Solutions a nudge forward by considering them for projects. Meanwhile, Norway's strong foundation in the shipping and shipbuilding industries that extends back to the 1800's gave it a comparative advantage in establishing firms to build subsea infrastructure.⁶ For example, the underwater infrastructure builder Subsea 7 was formed as a joint-venture by an American company and DNSD, a Norwegian shipbuilding company founded in 1854.⁷

| Company | Market Cap (USD) | Year Founded | Commodity or Service Focus | Business Model |
|--------------|---------------------|-----------------|--------------------------------|--|
| Equinor | \$104.3bn | 1972 | Oil, Gas | Equinor is a mostly state-owned oil and gas giant. Originally founded as Statoil, the company played an indispensable role in guiding the development of the domestic oil and gas industry. In 2021, Equinor produced 70% of oil and gas on the NCS, making it the 11th largest oil and gas company. |
| Nel Hydrogen | \$19.7bn | 1927 | Hydrogen | Nel Hydrogen is a pure-play hydrogen energy company that makes hydrogen production equipment and hydrogen fueling s tations. The manufacturing of electrolyzers, namely the equipment used to split water into hydrogen and oxygen, is crucial to Nel Hydrogen's operations. |
| Norsk Hydro | \$10.9bn | 1905 | Aluminum | Norsk Hydro used to be a producer of oil until it sold off its oil operations to Equinor. Today Norsk Hydro is a major producer of aluminum and hydropower, with 6% of its revenue coming from Energy in 2021. Norsk Hydro operates 40 power plants within in Norway and also has a small but growing presence in the Brazilian market. |
| Kongsberg | \$5.9bn | 1814 | Hydrogen | Kongsberg is a large company that has operations in maritime technology, aerospace and defense, and digitalization. Some of Kongsberg's maritime technology is used to conduct surveillance on oil and gas infrastructure, which includes spill detection, collision avoidance systems, traffic analysis and more. |
| Subsea 7 | \$2.2bn | 2002 | Infrastructure/ Maintenance | Subsea 7 is an engineering firm that builds crucial infrastructure for the offshore oil and gas industry. This includes support for oil-drilling rigs, underwater inspection and repair, various kinds of risers and more. Seaway 7, a subsidiary of the Subsea group, focuses on laying underwater infrastructure for the offshore wind industry. |
| Aker BP | \$20.1bn | 1971 | Oil | Aker BP is a major oil field operator that produced 210.7 thousand barrels of oil a day in 2020, with operations in key fields like Valhall, Skarv, Ivar Aasen and more. Aker continues to engage in oil exploration, even as the world shifts towards renewables. |

Sources: Global X ETFs with information derived from: Equinor. (2022). Fields and platforms. Retrieved on July 8, 2022.; Bhutada, G. (2021, October 25). Ranked: The largest oil and gas companies in the world. *Visual Capitalist.*; Endal, J. R. (2022). *Oil & gas.* Kongsberg. Retrieved on July 8, 2022.; Hydro. (2022, May 3). First quarter 2022 *investor presentation.*; Aker BP. (2022). *Our operations*. Retrieved on July 8, 2022.

As Norway's Energy ecosystem took shape, the stream of revenue from oil and gas led to the creation of a massive fund that now enjoys global fame. Norway's oil and gas wealth is managed for future generations in the country's sovereign wealth fund, the Government Pension Fund Global (GPFG), which is sustained through deposits of oil revenue and government surpluses. Because of restrictions that allow the government to spend no more than the fund's expected return, the market value of the fund expanded from



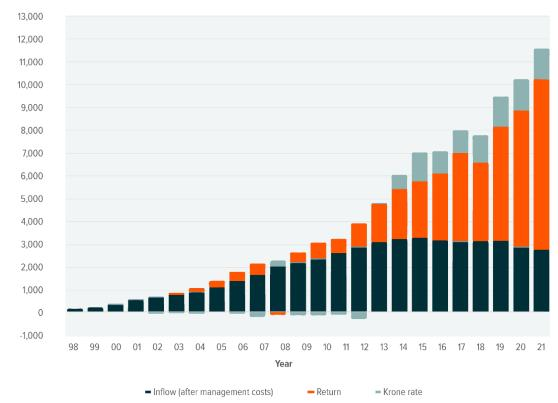


\$18.3bn in 1998 to \$1.3tn as of the end of 2021.8 In fact, the GPFG holds roughly 1.5% of all shares in the world's listed companies.9

THE MARKET VALUE OF THE GOVERNMENT PENSION FUND GLOBAL (NOK BILLIONS)

Sources: Global X ETFs with information derived from: Norges Bank Investment Management. (2022, February 9). Government pension fund global annual report 2021.

THE FUND'S MARKET VALUE. BILLIONS OF KRONER.



Europe Depends on Norwegian Oil and Gas

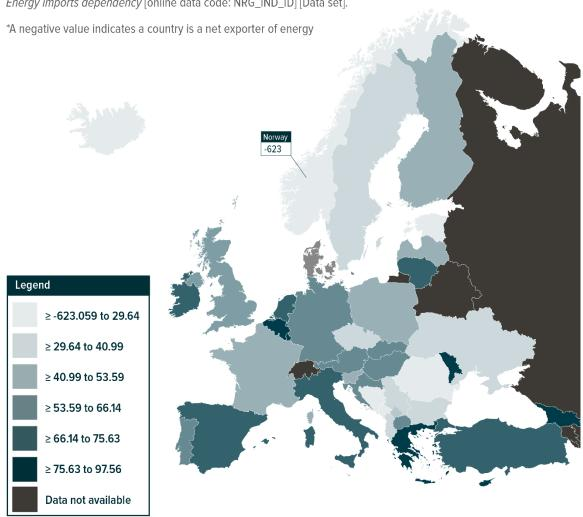
Energy supply routes in Europe are intermeshed across many borders, and EU member states depend on imports for oil and gas, with Russia and Norway serving as crucial suppliers. In 2021, 39.2% of the EU's natural gas imports came from Russia while 25.1% came from Norway, and 24.8% of the EU's oil imports came from Russia against 9.4% from Norway. ¹⁰ Between 1990 and 2020, the combined energy import dependency ratio, namely the proportion of energy that must be imported, of the 27 countries that now make up the EU increased from 50% to 57.5%, and 16 of those countries had energy import dependency ratios over 50% as of 2020, including major economies like Germany, Italy, and Spain. ¹¹





ENERGY IMPORT DEPENDENCE RATIOS IN EUROPE

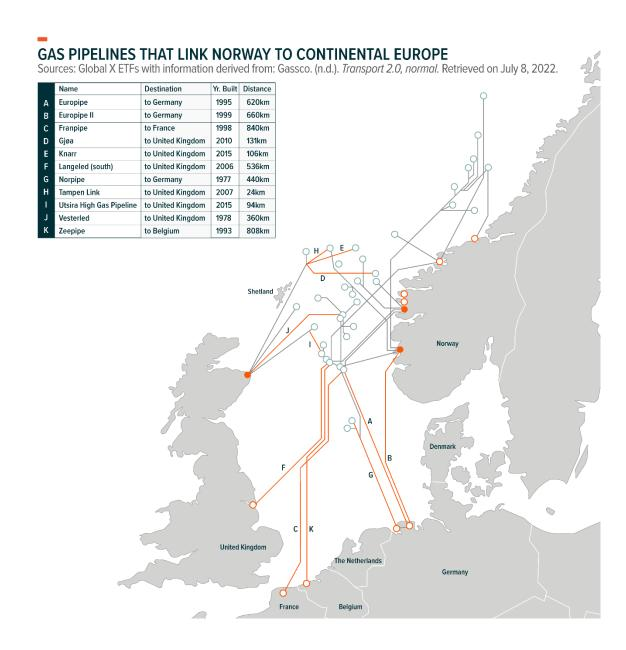
Sources: Global X ETFs with information derived from: Eurostat. (2022, April 14). Energy imports dependency [online data code: NRG_IND_ID] [Data set].



Although not a member of the EU, Norway is closely aligned with its EU neighbors and is a member of the European Economic Area. This relationship combined with Norway's leadership in the Energy sector makes it a valuable contributor to European energy supply. Oil and gas made up 21% of Norway's GDP and 51% of total exports in 2021, underscoring the intertwined relationship between the EU and Norway. Norway supplied 21% of the EU's gas needs in 2020. 13

Ten Norwegian gas pipelines are connected to Europe, with direct links to Germany, Belgium, France and the United Kingdom. Norway also has one oil pipeline connected to the United Kingdom, namely Norpipe Oil which was opened in 1975. The relative ease of transporting oil makes direct pipeline links less necessary. As of May 2022, a pipeline from Norway to Poland is under construction. Norway is also the only country in Europe aside from Russia to have an Liquified-Natural Gas (LNG) export terminal, and Norway is aiming to continue expanding its presence in the LNG space.





Within Norway's Energy sector, Equinor is an indispensably important actor. Formerly known as Statoil, Equinor is now among the largest companies in the world and is the second largest supplier of gas to Europe. ¹⁷ In addition to sending gas and oil to Europe, in recent years Equinor is eyeing hydrogen energy as a key avenue for long-term growth in the European market.

Energy Crisis Looms Over Europe Amid Green Transition and Sanctions

In February 2022, Russia's invasion of Ukraine ignited a geopolitical firestorm in Europe. Policymakers faced a conundrum, as Russia is the biggest supplier of gas to Europe. Leveling sanctions against Russia could result in a precipitous drop in Russian energy imports needed to sustain economic activity across





Europe. The lion's share of the natural gas consumed by the EU comes from Russia, which accounted for 45% of gas imports as of 2021. Therein lies the main reason for the energy crisis.

Several major incidents dating back to 1973 prompted Europe to reassess its energy security. In 1973, the Organization of Petroleum Exporting Countries (OPEC) launched an oil embargo that targeted a list of countries including the Netherlands and Portugal. In 2006 and 2009, the Russian company Gazprom restricted or shut off gas flows through Ukraine, creating economic pain for Europe. 20

By 2014, the sense of urgency for Europe only compounded after Russia invaded and annexed the Crimean Peninsula in Ukraine. Sanctions led by the US and the EU targeted Russia's long-term oil projects and skirted restrictions on natural gas altogether, specifically because the latter would plunge Europe into an energy crisis.²¹ Despite these geopolitical tensions, the laying of the Nord Stream 2 pipeline which ran underwater in the Baltic Sea directly from Russia to Germany began in 2018.

What sets apart the 2022 crisis is it is a hot conflict between two sovereign nations that is dragging on for months. To European policymakers, the need for some form of action is clear.

The sanctions the EU leveled against Russian Energy, as of Jun 1, 2022, include but are not necessarily limited to:

- 1. Stopping Russian oil imports by sea
- Stopping Russian coal imports by Aug 2022
- 3. Halting the Nord Stream 2 pipeline
- 4. Reducing gas imports by two-thirds before Mar 2023²²

Norwegian Energy Sector Firing on All Cylinders

As Europe braces for a likely painful energy transition, Norway is in a position to help cushion the impact. On the policy side, Norway's government began increasing the permitted amount of gas extraction as early as Sep 2021, in response to rising fuel prices.²³ In 2021, rising oil and gas prices contributed to unusually high profits for Energy sector companies not only in Norway but throughout Europe.²⁴ Therefore, the pressure facing these companies is not manifesting itself on the balance sheet, but rather out on the gas field where new ways of boosting output must be tried as a short-term solution to the crisis.

MSCI NORWAY ENERGY INDEX TOTAL RETURNS: NOK VS USD

Source: Global X ETFs with information derived from: Bloomberg L.P. (n.d.) [MSCI Norway Energy Index total returns in NOK and USD as of July 4, 2022] [Data set]. Retrieved on July 5, 2022 from Global X Bloomberg terminal.

| | YTD | 1-YR | 3-YR | 5-YR |
|-----|--------|--------|---------|---------|
| NOK | 42.16% | 82.39% | 108.52% | 183.58% |
| USD | 24.13% | 54.84% | 78.11% | 135.95% |

The largest company in the Norwegian Energy sector, namely Equinor, is naturally playing a key role in these efforts. In October 2021, Equinor started exporting gas that normally would have been reinjected into the Gina Krog field, and in early February 2022, the company stated that it was running at full capacity. ^{25,26}





On some fields, the company began turning down oil production in favor of gas production, in part because the methods of transportation for oil are more flexible than for gas.

After Russia's invasion of Ukraine, the need for Equinor to pump out gas only increased. What was considered full capacity in February is no longer enough. In March 2022, Equinor announced that it rescheduled maintenance operations and was working to secure special permits to ensure production can reach even higher levels in 2022.²⁷ Europe's efforts to wean off of Russian gas could last until 2024, depending on the country.

Other Norwegian Energy companies are also gearing up for the seismic shift in Europe's Energy landscape. Norwegian regulators gave Aker BP the green light to export 2 to 3 billion cubic meters of extra gas per year from the Skarv field. Just like with Equinor's Krog field, under normal circumstances this extra gas would have been injected back into the ground.²⁸ Nel Hydrogen, on the other hand, is positioned to contribute in a different way after it signed REPowerEU in March 2022 with the European commission and other European hydrogen companies. Made in response to the urgent need to decouple from Russian gas, the declaration aims for a tenfold increase in electrolyser manufacturing capacity and 10mn tons of renewable hydrogen energy by 2030.²⁹ Nel Hydrogen is already working on the process of site selection for new production facilities in Europe.

In the short-term, efforts by Equinor and Aker BP should have the largest impact. Among these two companies, Equinor will likely have much more sway as its production overshadows Aker BP, with 79.5bn NOK (Norwegian Krone) turnover for oil and gas extraction compared to 3.7bn NOK for Aker BP, as of 2020.³⁰ Over the long-term, Nel Hydrogen will stand to benefit as hydrogen energy capacity is increased while firms like Subsea 7 can benefit from the build-out of not only oil and gas infrastructure but perhaps more importantly offshore wind infrastructure.

In Jul 2022, Norwegian oil and gas workers at Equinor launched a strike for higher wages to match inflation, resulting in three oilfields shutting down on day one of the strike.³¹ Uncertainty remains as the situation is still unfolding at the time of writing, but the government and Equinor will likely move towards quick resolution, given the urgent need for gas in Europe.

Renewables Are Another Potential Path for Norwegian Energy Leadership

Ensuring a steady supply of gas to Europe is a crucial solution in the short-term, but in the long-term more possibilities open up with renewables. Norway's oil and gas supply will not last indefinitely, which policymakers are cognizant of. That is part of the reason why Norway pushes harder than most other countries to adopt clean energy. Unique to Norway is that the GPFG empowers the country to do so at a speed unmatched by the rest of the world.

In 2020, electric vehicles (EV) made up an astonishing 75% of all new car sales in Norway, dwarfing Iceland's 45%, the second highest share in the world.³² Generous tax incentives paid for by the GPFG made the rapid rise in EV adoption possible, and although other countries may not be able to replicate the GPFG model, Norway's experience in adopting EV's can be useful to reference and could potentially become a tool for Norwegian diplomacy.³³

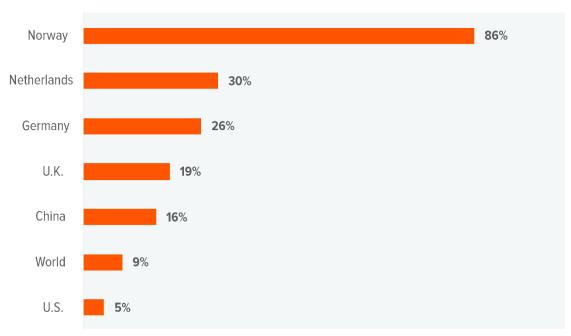




ELECTRIC VEHICLES SHARE OF AUTOMOBILE SALES, BY COUNTRY OR REGION, 2021

Source: Global X ETFs with information derived from: International Energy Agency. (2022, May 23). Global EV data explorer. IEA, Paris.

SHARE OF EVS OUT OF AUTOMOBILE SALES



More directly relevant to the unfolding crisis is joint projects that will enable Norway to export clean energy to European neighbors. In Mar 2022, Norway and Germany opened up Nordlink, a direct power cable that will allow Norway to export green energy to Europe, and Norway already has similar cables connected to Denmark and the Netherlands.³⁴ Over the long-term, as Norway builds out its renewables capacity and as Equinor transitions to more environmentally friendly sources of revenue, these connections will enable Norway to continue contributing to European energy security.

Conclusion

The forces of geopolitics and climate change are converging upon Europe and leaving it in an energy conundrum. After relying on Russia for almost half of its gas needs in 2021, Europe must now make an abrupt transition to energy sourced from other countries. At the same time, the challenges presented by climate change are moving forward unabated. We believe Norway is well-positioned to act as a stabilizing pillar as Europe embarks on the dual transition towards energy independence and clean energy. Norwegian Energy companies in particular can play a crucial role in smoothing out short-term supply shocks, not only in oil and gas, but also in wind and hydrogen energy over the long-run. As Norwegian oil and gas producers move to meet the urgent needs of Europe over the next few years, engineering firms can prepare to build out the infrastructure needed for capacity increases while other Energy firms lend their experience in EVs, offshore wind and hydrogen power to Europe.

Footnotes

 Norskolje & Gass. (2022, October 19). Norway's petroleum history. https://www.norskoljeoggass.no/en/aboutus/oljehistorien/#





- Look. C. (2022, April 13). Germany faces \$240 billion hit if Russian energy cut off. Bloomberg. https://www.bloomberg.com/news/articles/2022-04-13/german-economic-institutes-cut-growth-outlook-on-war-impact?sref=11FjdUrF#xj4y7vzkg
- Norwegian Petroleum. (2022, May 12). Norway's petroleum history. https://www.norskpetroleum.no/en/framework/norways-petroleum-history/
- Ryggvik. H. (2015, March 15). A short history of the Norwegian oil industry: From protected national champions to internationally competitive multinationals. *The Business History Review, 89*(01), 3-41. doi: 10.1017/S0007680515000045
- 5. Bloomberg L.P. (n.d.). [PORT function for sector breakdown for the MSCI Norway Index] [Data set]. Retrieved on July 5, 2022 from Global X Bloomberg terminal.
- Ryggvik. H. (2015, March 15). A short history of the Norwegian oil industry: From protected national champions to internationally competitive multinationals. *The Business History Review*, 89(01), 3-41. doi: 10.1017/S0007680515000045
- 7. Subsea 7. (2022). Our history: Timeline. Retrieved on July 8, 2022 from https://www.subsea7.com/content/dam/subsea7-corporate2018/lmages/about-us/Subsea7_timeline_digital.pdf
- 8. Norges Bank Investment Management. (2019, February 27). About the fund. https://www.nbim.no/en/the-fund/about-the-fund/
- 9. Norges Bank Investment Management. (2022, February 9). Government pension fund global annual report 2021. https://www.nbim.no/contentassets/f8c5e301ff804c09881b1beb5299dc30/gpfg-annual-report-2021-web.pdf
- Eurostat Statistics Explained. (2022, June 28). EU imports of energy products recent developments. https://ec.europa.eu/eurostat/statistics-explained/index.php?title=EU_imports_of_energy_products_-recent_developments#Main_suppliers_of_natural_gas_and_petroleum_oils_to_the_EU
- Eurostat Statistics Explained. (2022, March 28). EU energy mix and import dependency. https://ec.europa.eu/eurostat/statisticsexplained/index.php?title=EU_energy_mix_and_import_dependency&oldid=556977#Glossary.2C_concepts_and_m ethodology_notes
- Norwegian Petroleum. (2022, May 23). The government's revenue. https://www.norskpetroleum.no/en/economy/governments-revenues/
- 13. Eurostat. (n.d). From where do we import energy? Retrieved July 7, 2022 from https://ec.europa.eu/eurostat/cache/infographs/energy/bloc-2c.html
- 14. Norwegian Petroleum. (2021, January 25). *The oil and gas pipeline system.* https://www.norskpetroleum.no/en/production-and-exports/the-oil-and-gas-pipeline-system/
- U.S. Energy Information Administration. (2019, January 7). Background reference: Norway. https://www.eia.gov/international/content/analysis/countries_long/Norway/pdf/norway_bkgd.pdf
- Sönnichsen, N. (2022, July 5). Number of liquefied natural gas (LNG) export terminals operational and under construction in Europe and North Africa as of April 2022, by country. Statista. https://www.statista.com/statistics/1097958/lng-export-terminals-by-country-europe/
- 17. Equinor. (n.d.). Equinor's gas operations. Retrieved July 07, 2022 from https://www.equinor.com/energy/natural-gas
- 18. International Energy Agency. (2022, March 3). How Europe can cut natural gas imports from Russia significantly within a year [Press release]. https://www.iea.org/news/how-europe-can-cut-natural-gas-imports-from-russia-significantly-within-a-year
- 19. Zeidan. A. (n.d.). *Arab oil embargo international relations* [1973]. Britannica. https://www.britannica.com/place/Middle-East
- 20. Pifer. S. (2019, August 30). *Heading for (another) Ukraine-Russia gas flight?* Brookings. https://www.brookings.edu/blog/order-from-chaos/2019/08/30/heading-for-another-ukraine-russia-gas-fight/
- 21. Coote. B. (2018, March). *Impact of sanctions on Russia's energy sector*. Atlantic Council Global energy center. https://www.atlanticcouncil.org/wp-content/uploads/2018/03/Impact_of_Sanctions_on_Russia_s_Energy_Sector_web.pdf
- BBC. (2022, June 27). What are the sanctions on Russia and are they hurting its economy? https://www.bbc.com/news/world-europe-60125659
- 23. Adomaitis. N., Faulconbridge. G., Twidale. S. (2021, September 20). Norway promises Europe more gas as prices soar. *Reuters*. https://www.reuters.com/business/energy/norway-promises-europe-more-gas-prices-soar-2021-09-20/
- 24. Adomaitis. N., Buli, N. (2022, February 9). Equinor shareholders to get \$10 bln payout as energy prices soar. Reuters. https://www.reuters.com/business/equinor-posts-record-q4-hikes-dividend-share-buybacks-2022-02-09/
- Taraldsen. L. E., Mazena. E. (2021, October 27). Equinor boosts gas exports by sacrificing some oil volumes. Bloomberg. https://www.bloomberg.com/news/articles/2021-10-27/equinor-boosts-gas-exports-by-sacrificing-some-oil-production?sref=11FjdUrF
- Taraldsen. L. E. (2022, February 9). Europe can't tap Norway for more gas with Equinor maxed out. Bloomberg. https://www.bloomberg.com/news/articles/2022-02-09/europe-can-t-tap-norway-for-more-gas-with-equinor-maxed-out?sref=11FjdUrF#xj4y7vzkg
- 27. Adomaitis. N., Buli, N. (2022, March 16). Norway to supply more gas to Europe this summer. *Reuters*. https://www.reuters.com/business/energy/norways-equinor-raise-gas-output-major-fields-2022-03-16/
- Adomaitis. N. (2022, April 28). Oil firm Aker BP posts record profit, will boost gas delivery. Reuters. https://www.reuters.com/business/energy/oil-firm-aker-bp-posts-record-profit-will-ramp-up-gas-delivery-2022-04-28/
- 29. European Commission press corner. (2022, May 5). *Hydrogen: Commission supports industry commitment to boost by tenfold electrolyser manufacturing capacities in the EU* [Press release]. European Commission. https://ec.europa.eu/commission/presscorner/detail/en/ip_22_2829





- 30. Sönnichsen, N. (2021, July 15). Leading companies in the extraction of crude petroleum and natural gas industry in Norway as of March 2020, by turnover. Statista. https://www.statista.com/statistics/825350/ranking-of-crude-petroleum-and-natural-gas-companies-in-norway-by-turnover/
- 31. DW.COM. (2022, July 5). *Norway's government ends oil and gas strike*. https://www.dw.com/en/norways-government-ends-oil-and-gas-strike/a-62366705
- 32. Bhutada. G. (2021, November 12). Visualizing the global electric vehicle market. Visual Capitalist. https://www.visualcapitalist.com/sp/visualizing-the-global-electric-vehicle-market/
- 33. Cloete. S. (2021, June 4). Norway an EV role model? Their pathway is expensive and paid for with oil & gas exports. *Energy Post EU*. https://energypost.eu/norway-an-ev-role-model-their-pathway-is-expensive-and-paid-for-with-oil-gas-exports/
- 34. Bauli. N. (2021, May 27). Norway and Germany open power link boosting EU's green energy supply. *Reuters*. https://www.reuters.com/business/energy/norway-germany-open-power-link-boosting-eus-green-energy-supply-2021-05-27/

Investing involves risk, including the possible loss of principal. The energy industry could be adversely affected by energy prices, supply-and-demand for energy resources, and various political, regulatory, and economic factors. Additionally, commodity prices may have a significant impact on the stock prices of energy companies. International investments may involve risk of capital loss from unfavorable fluctuation in currency values, from differences in generally accepted accounting principles, or from economic or political instability in other nations. Securities focusing on a single country may be subject to higher volatility. NORW is non-diversified.

Shares of ETFs are bought and sold at market price (not NAV) and are not individually redeemed from the Fund. Brokerage commissions will reduce returns.

Carefully consider the Fund's investment objectives, risks, and charges and expenses before investing. This and other information can be found in the Fund's summary or full prospectuses, which may be found at globalxetfs.com. Please read the prospectus carefully before investing.

Global X Management Company LLC serves as an advisor to Global X Funds. The Funds are distributed by SEI Investments Distribution Co. (SIDCO), which is not affiliated with Global X Management Company LLC or Mirae Asset Global Investments. Global X Funds are not sponsored, endorsed, issued, sold or promoted by MSCI, nor does MSCI make any representations regarding the advisability of investing in the Global X Funds. Neither SIDCO, Global X nor Mirae Asset Global Investments are affiliated with MSCI.

